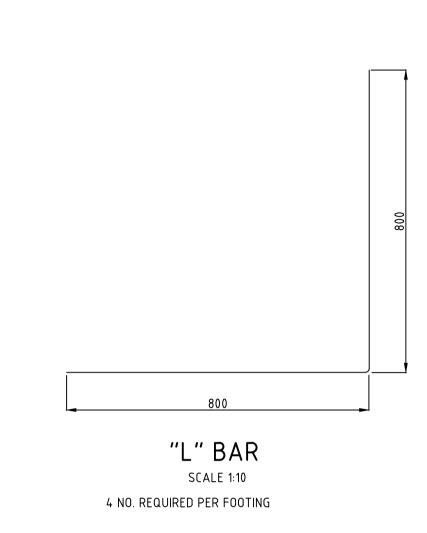
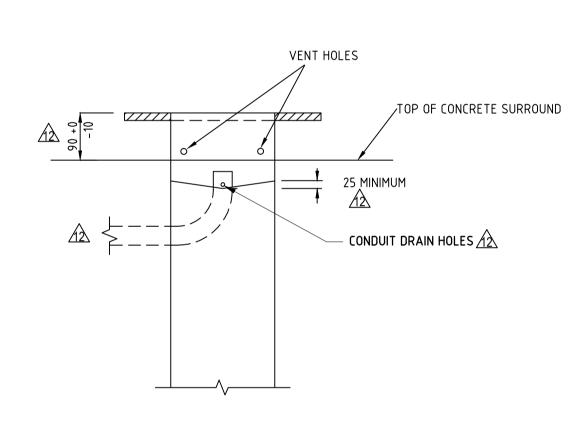
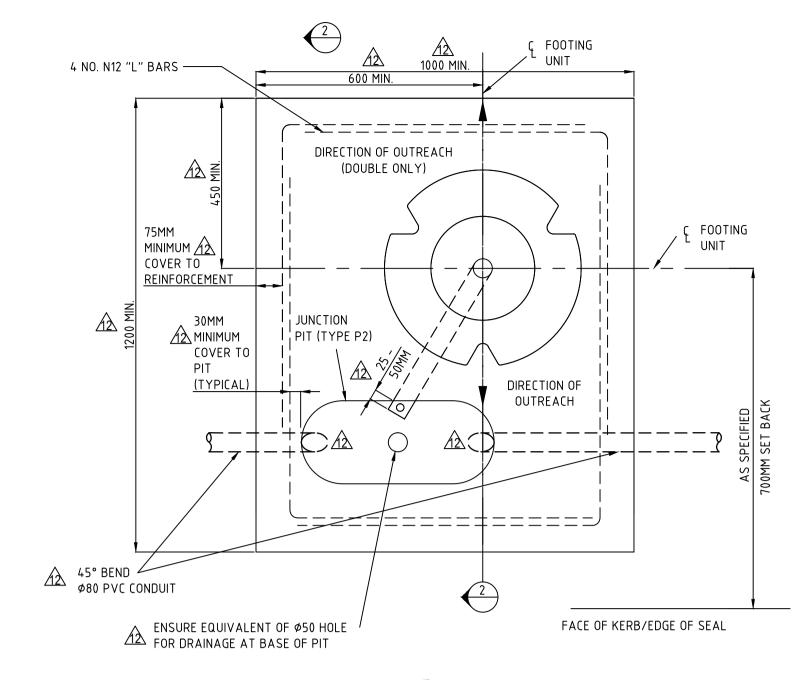
- 1. THESE FOOTINGS ARE SUITABLE FOR MOUNTING HEIGHTS UP TO 12M AND SINGLE OR DOUBLE OUTREACHES UP TO 4.5M.
- 2. LUMINAIRE WIND AREA 0.2M².
- 3. CONCRETE TO BE GRADE N32.
- 4. REINFORCEMENT BARS SHALL BE D500N IN ACCORDANCE WITH AS/NZS 4671. STANDARD HOOKS AND BENDS SHALL BE IN ACCORDANCE WITH AS 3600.
- MIN. COVER SHALL BE 75MM UNLESS OTHERWISE SHOWN.
- 5. CONCRETE SURROUND SHALL BE FINISHED BELOW THE VENT HOLES IN THE SLIP BASE FOOTINGS UNIT. CONCRETE INSIDE FOOTING UNIT TO BE DISHED DOWN BY NOMINAL 25MM TO THE BOTTOM OF CONDUIT DRAIN HOLES AND BE OF SMOOTH FINISH. CONCRETE SURROUND NOT TO BE COVERED BY BACKFILL.
- 6. REFER TO DPTI STANDARD DRAWINGS FOR PIT INSTALLATION.
- 7. ALL DIMENSIONS SHOWN IN MM.

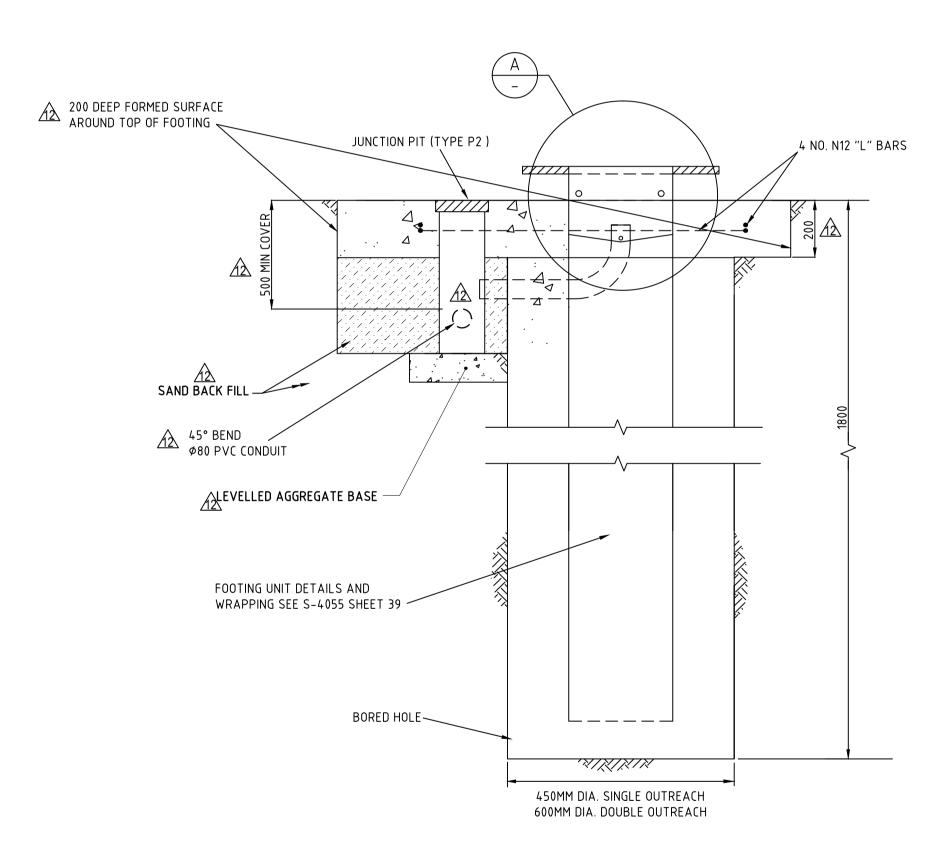




DETAIL A FOOTING UNIT INSTALLATION-TYPICAL REFER TO NOTES THIS SHEET



PLAN 12 NOT TO SCALE



DATE 6.11.91



l NO		DATE		AUTHORISED	TCD AMENDTS APPROVED FOR C OF H	DATE	TECH. DETAILS APPROVED FOR C OF H	CONSTRUCTED DATE
1	BAR SHAPE AND NUMBER REQUIRED CHANGED	3.8.93	A.P.	\ \ \ \ \ \ \ \ \ \ \ \ \ \ \ \ \ \ \			*	
2	DIMENSIONS ADDED	3.8.93	A.P.	NECH!				
3	COVER ADDED	3.8.93	A.P.	V0GL(BILLINGHURST 9.8.93	
4	JUNCTION PIT DRAINAGE HOLE AND NOTE ADDED	3.8.93	A.P.	00			ST	
5	NOTE ADDED	3.8.93	A.P.					
6	DIMENSIONS 125MM ALTERED TO CENTRE OF FOOTING UNIT	9.1.95	R.D.	R.J.B.			R.J.BASSETT 1.2.95	
7	DRAWING REDRAWN IN DIFFERENT FORMAT	6.12.00	C.E.	R.J.B.			R.J.BASSETT 6.12.00	
8	DETAIL A ADDED	3.09.01	C.E.	R.J.B.			R.J.BASSETT 3.09.01	
9	FORMED JUNCTION PIT DETAIL REMOVED. JUNCTION PIT P2 ADDED.	18.10.04	LM	W LEACH		12.11.04	R BURT	
10	REFERENCE CORRECTED. DETAIL A DEFINED.	28.8.07	AP	P MOLLOY		29.8.07	P WILSON	
11	CONCRETE & REINFORCEMENT NOTE AMENDED.	30.4.08	AP	P MOLLOY		05.05.08	P WILSON	
12	NOTE 5 ADDED. DIMENSIONS ALTERED.	27.11.15	MD	P MOLLOY		5/4/16	S. PASCALE	

THIS PLAN SUPERSEDES DRAWING S-4055 SHEET 14 DESIGN FILE NAME: Piled Footing Front Junction Pit_D4055S19.Dwg DIRECTORY: H:\UNIDATA\STANDARD\ DRAWN G.WOOLDRIDGE 10.9.91 CHECKED D.FITZSIMONS MANAGER REGIONAL SERVICES APPROVED V.NECHVOGLOD FOR COMM. OF HIGHWAYS

TRANSPORT SA STANDARD DRAWING LIGHTING

LD 100

PILED FOOTING - FRONT JUNCTION PIT

PROJECT START : PRP. PROJECT END : PRP. PROJECT NO SURVEY FILE DRG S-4055

100 MILLIMETRES ON ORIGINAL DRAWING